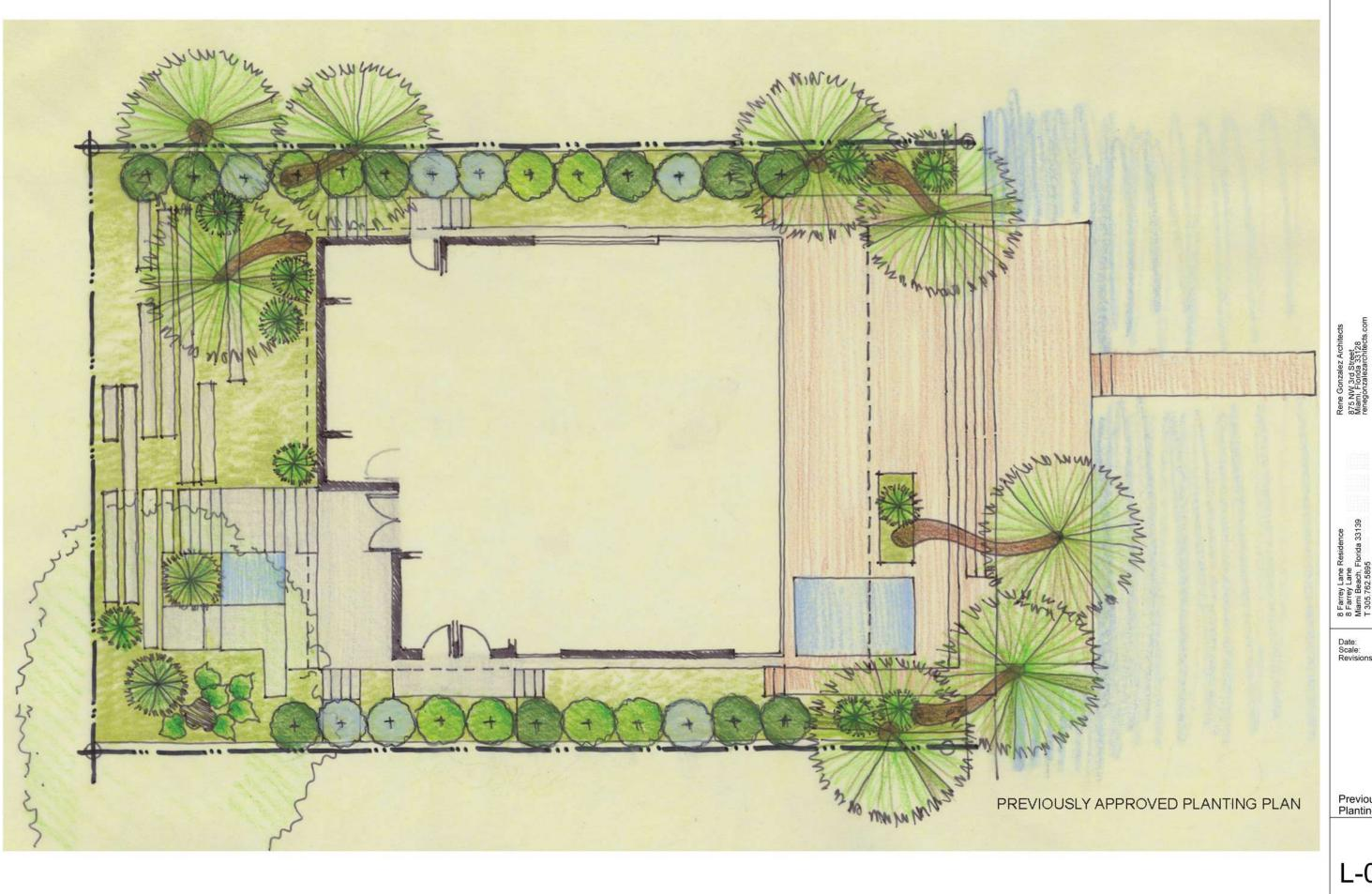
LANDSCAPE LEGEND

MUNICIPALITY:	City of Miami Beach

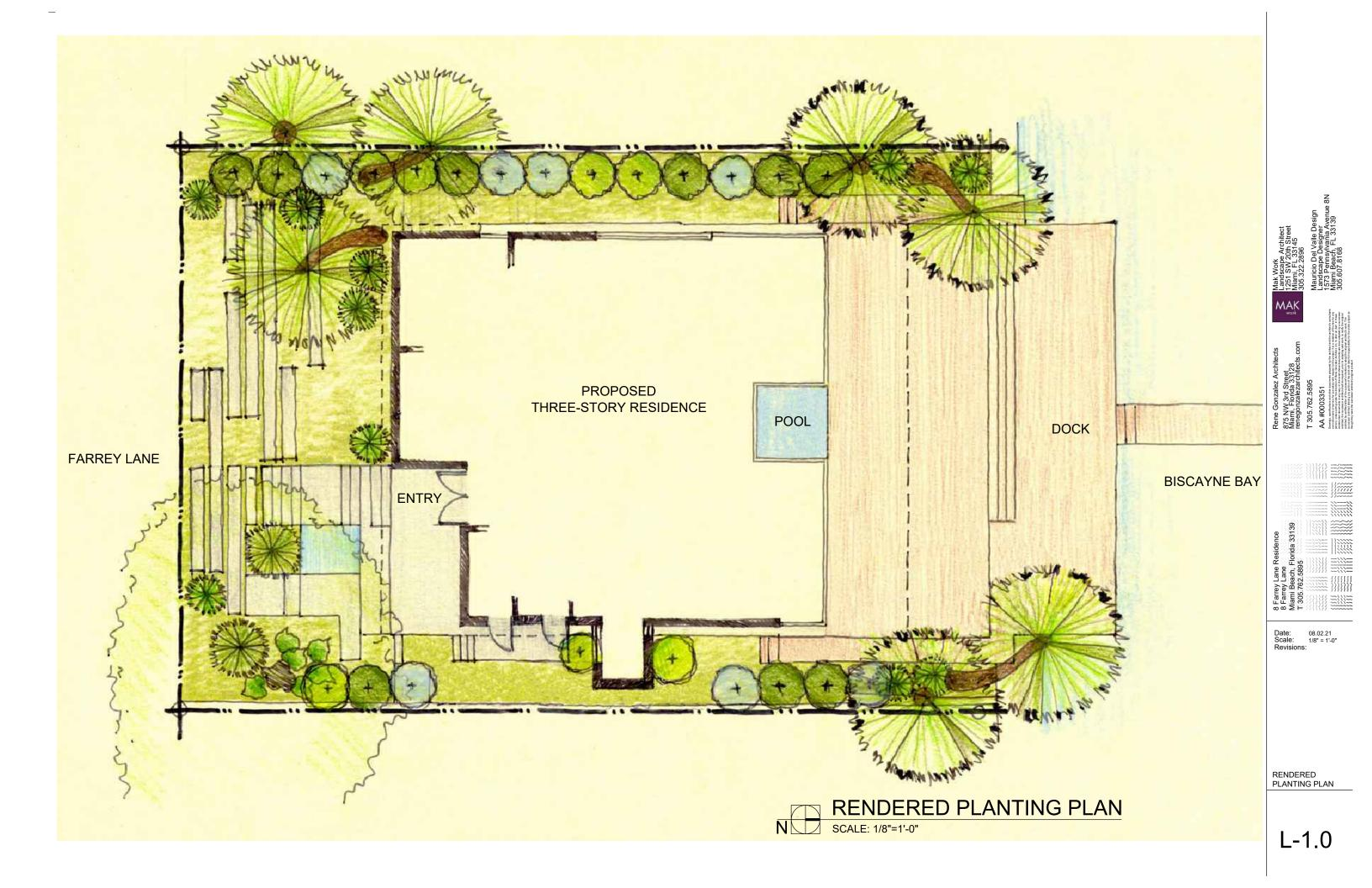
	wowen ALTT. etcy of Wildfill Deden		
	ZONING CLASS: RM-1 LOT AREA: 4,590 ORDINANCE/CODE SECTION: CITY OF MIAMI BEACH SECTION 126	ACRES:	0.1054
CODE REFERENCE	OPEN SPACE	REQUIRED/ ALLOWED	PROVIDED
	A. Sq. Ft. of required Open Space	1,377	2,349
section 142 various	Lot area: 4,590 Multiplier: 30%		
	B. Sq. Ft. of parking lot open space Parking Spaces: 2	400	400
	Multiplier: 200 sf/space		
	C. Total Sq. Ft. of landscaped Open Space required	1,777	2,749
	LAWN AREA		
	A. Total Sq. Ft. of landscaped Open Space	1,777	2,749
Fec. 126-6, c, Table A	B. Maximum Lawn Area (sod) permitted- Open space required: <u>1,777</u> Multiplier: 50%	889	0
	TREES		
A. B.	A. Number of trees required per lot, less existing trees Required Trees/Lot: 5	4	8
	Net lot acres: 0.1054 Required Trees: 5		
	Existing trees: 1		
	 B. % Palms allowed Palms allowed 1:1 for mitigation only. 	na	na
Sec. 126-6, c, 7 0	C. % Native required Trees provided: 8	2	7
	Multiplier: 30%		
Sec. 126-6, c, 8	 % Drought tolerant and low maintenance species required Trees provided: 8 	4	8
	Multiplier: 50%		
	STREET TREES		
	A. Street trees (maximum average spacing of 20' o.c.) Linear ft of street frontage: 56	3	3
	Multiplier: 20 Required: 3 Existing trees: 0		
	B. Street trees directly below power lines	0	0
	Linear ft of street frontage: 0 Multiplier: 20		
	SHRUBS		
	A. Number of shrubs required	84	87
Sec. 126-6, d	Lot and street trees required: 7 Multiplier: 12		
Sec. 126-6, d	B. % Native species required Shrubs provided: 87	44	85
	Multiplier: 50%		
	LARGE SHRUBS OR SMALL TREES		
	A. Number of large shrubs or small tree required Shrubs required: <u>84</u>	8	18
	Multiplier: <u>10%</u>		
	B. % Native species required Shrubs provided: 18	9	18
	Multiplier: 50%		

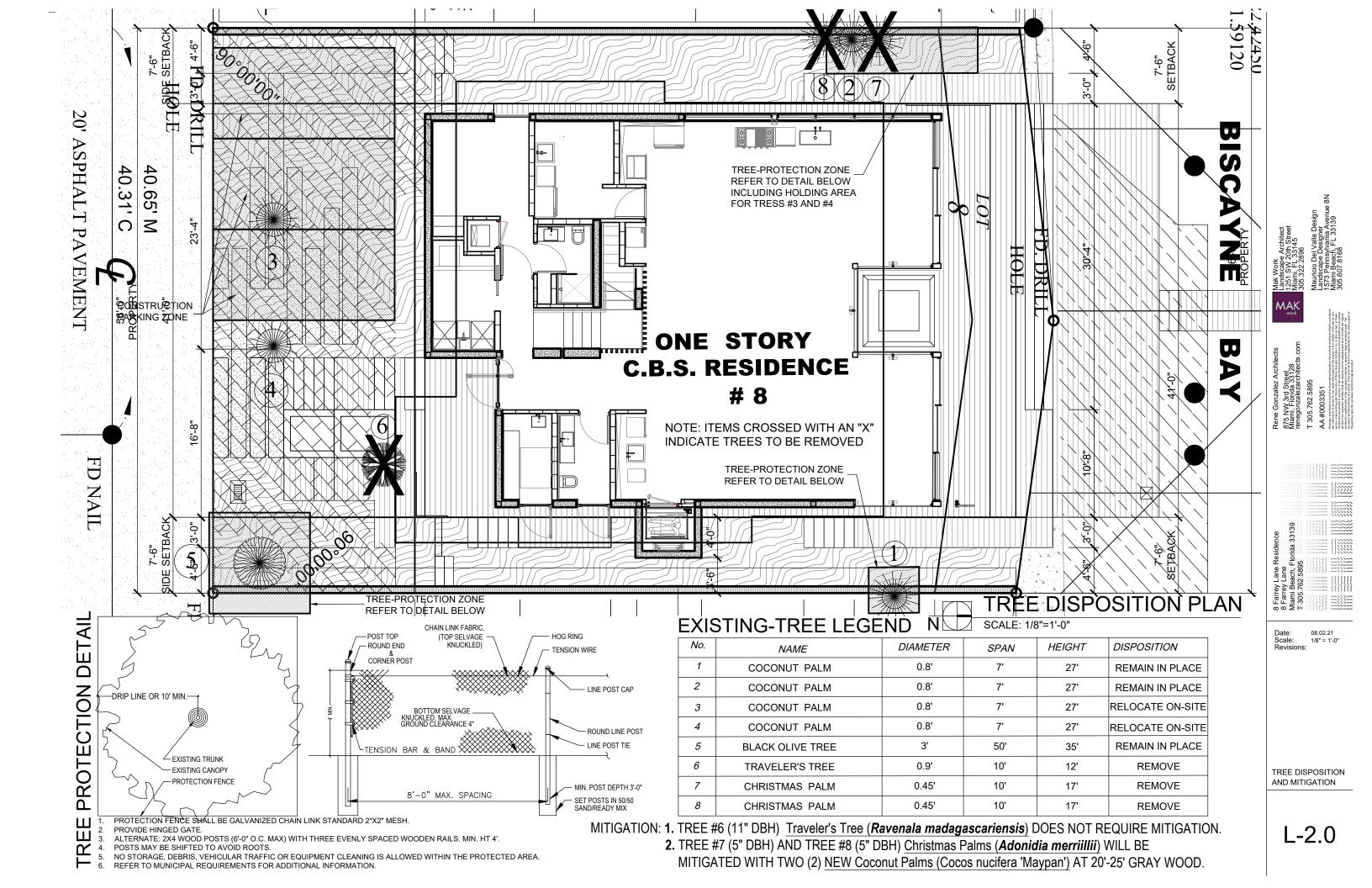
_

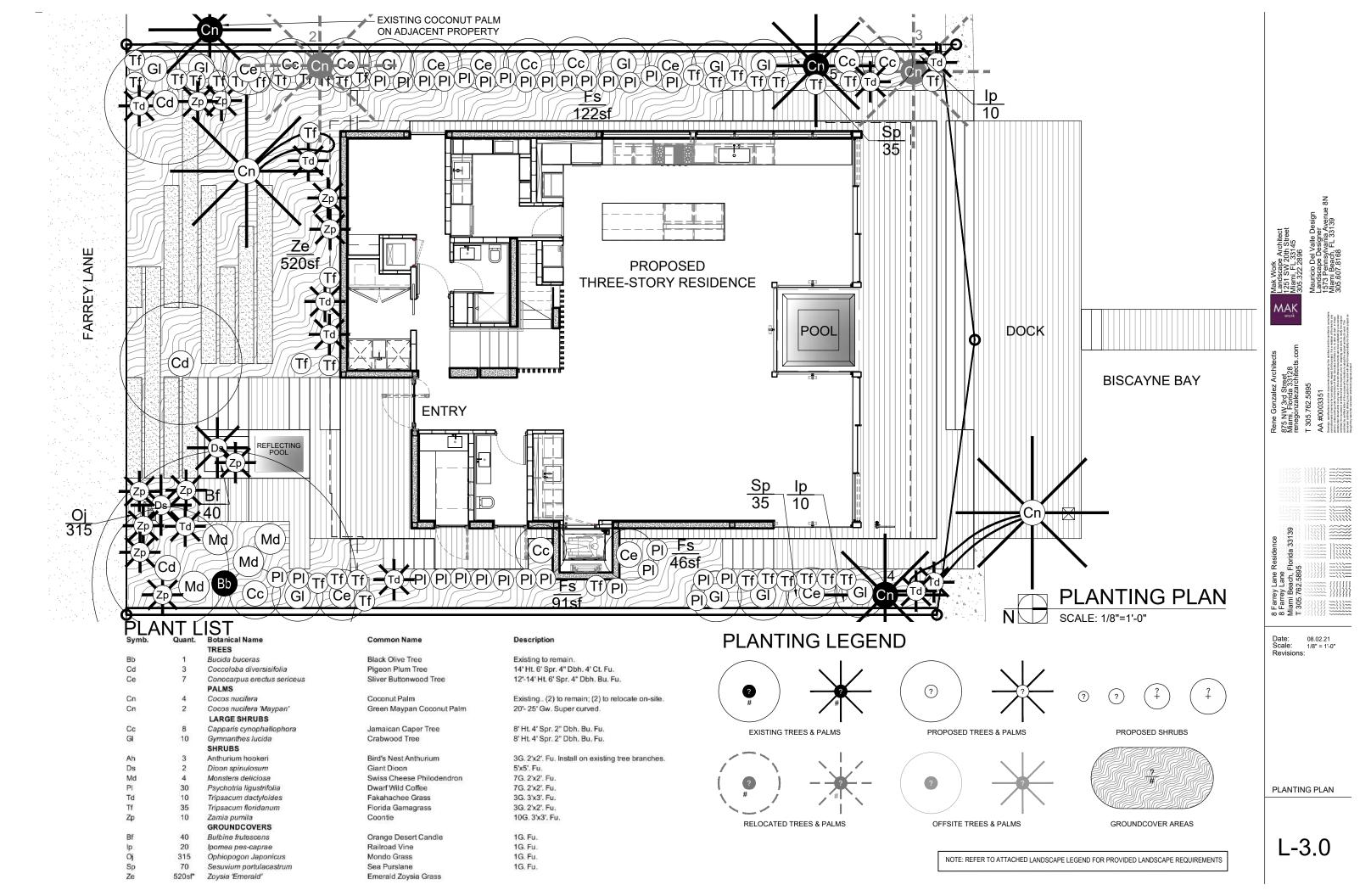


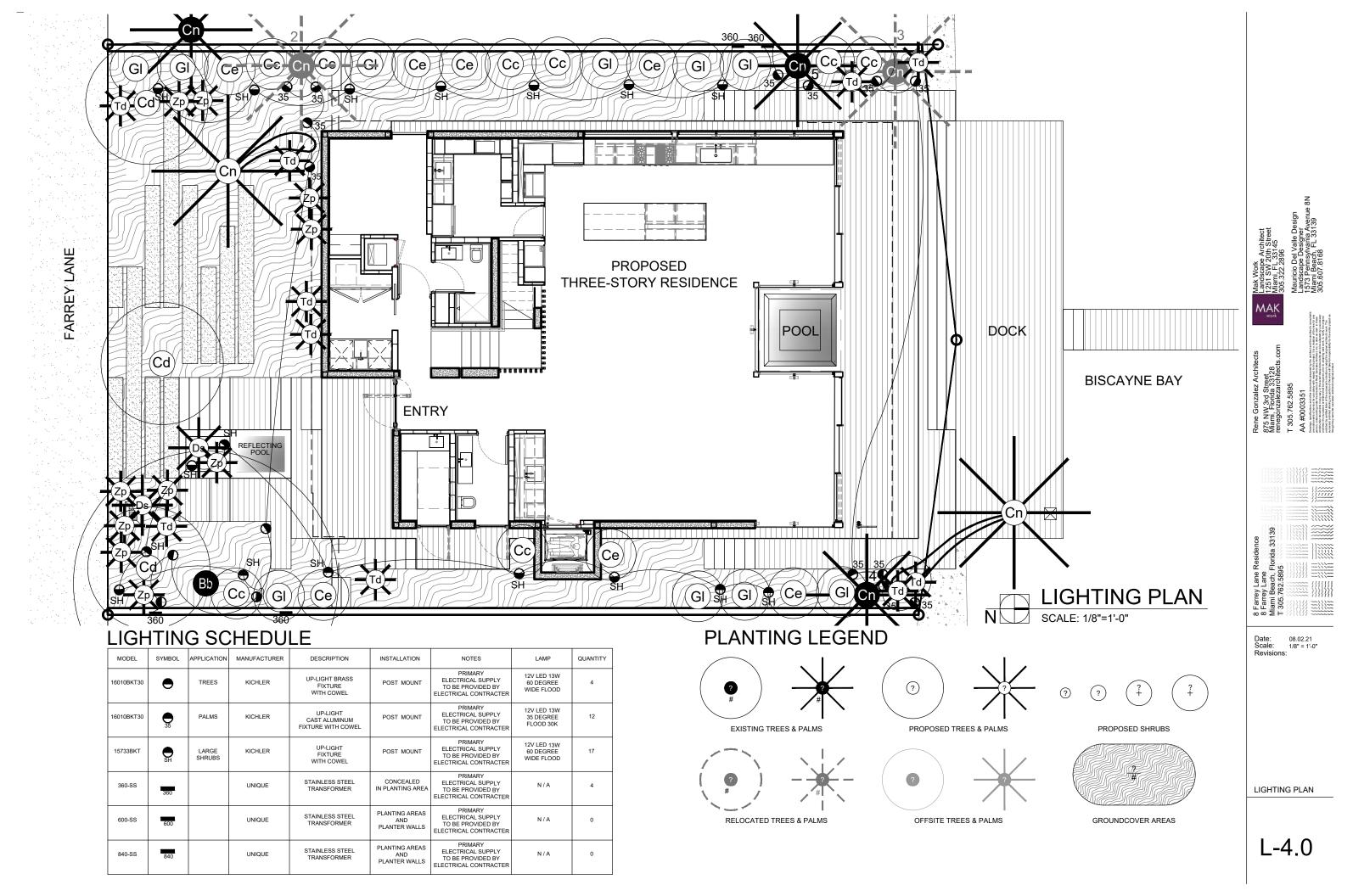
8 Farrey Lane F 8 Farrey Lane Miami Beach, F T 305.762.589 Date: 08.02.21 Scale: 1/8" = 1'-0" Revisions: Previously Approved Planting Plan


L-0.0











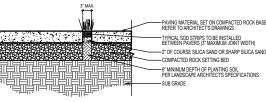
Do not penetrate tree or palm with nails.

- 6" MINIMUM DEPTH OF EXISTING PLANTING SOIL EXISTING UNDISTURBED SUB GRADE NOTE: ADD COURSE SILICA SAND OR SHARP SILICA SAND ANY MINOR GRADING VARIATIONS, RAKING SAND MAY BE NECESSARY TO BRING SAND TO PROPER LEVEL

GRASS PLANTING DETAI

 \mathbf{O}

NOTE: ADD PLANTING SOIL IN ANY LOCATIONS WHERE EXISTING PLANTING SOIL IS SHALLOWER THAN 6



SS PAVING JOINT PLANTING DETAI

R

30.Landscape Contractor shall coordinate his work with the General Contractor. Irrigation Contractor, and the Electrical Contractor. 31.The landscape contractor shall at all times keep the job site clean and free from accumulation of waste material, debris and rubbish. 32 Landscape plan shall be installed in compliance with all local codes. 33.On-site layout of plant material shall be coordinated with Landscape Architect at the time of installation

34.Landscape Architect shall be notified of plant installation with a minimum of 3 weeks notice. 35. All plants, materials, workmanship, and invoice approval are subject to the approval of the Landscape Architect. 36. The landscape contractor shall maintain all planting including watering, mowing, mulching, weeding, and pest controlling until final

by the Landscape Architect and owner. Or he/she should coordinate with the irrigation contractor and landscaping maintenance service 37.The awarded landscape contractor shall submit a unit price proposal with pricing for all plant material including (warranty, labor,

site maintenance and preparation) as per the Landscape Architect's specifications and or planting plans.

Specimen trees and tall palms braced with props:

4.Select the proper length and size of battens (PT 2"x4"x12"-16") 5.Use the same number of battens as props being used. 6.Place the battens vertically and evenly spaced against the burlap. 7.Secure the battens in place with metal or plastic banding straps. Do not nail tree. 8.Wedge lower end of prop into soil and secure with a 2"x4"x30" stake. Props should be installed at a 30 to 40 degree angle from the

Note: on straight trees or palms or trees, space props equal distance around tree or palm. On curved (character) palms or trees, space props against the front of the curve of the palm. 9.Cut a smooth angle at the end of the props. Align with and nail into battens. 10. If it appears that additional construction work will take place near to or in the vicinity of the newly braced trees or palms, then props

are to be clearly labeled with the statement "Do Not Re

GENERAL PLANTING NOTES

1.Landscape contractor shall become familiar with the scope of work, the site digging conditions, and any obstacles prior to submitting a bid. 2.Landscape contractor should verify all estimated quantities of material shown on the Landscape Architect's drawings prior to submitting a

- 4.All plant material symbols shown on landscape plans shall be considered diagrammatic and should be adjusted on the field by landscape
- 6.All plant material must meet or exceed the specified minimum requirements for both height and spread. 7.Any specific requirements such as specific shape, character, number of tree trunks, plant source, transporting, and or special bracing noted
- 9.All material shall be subject to availability at time of installation. Substitutions may be made after consent from the Landscape Architect. 10.All trees, palms, shrubs and ground covers shall be guaranteed for a period of 12 months from date of final acceptance.
- 11.Changes may occur during the normal course of implementation. Verbal change orders will not be honored. Any changes must be

Landscape contractor shall repair all damages to underground utilities, and or construction caused by landscape installation, at no cost to the

13.Landscape contractor shall coordinate with the general contractor, the removal of all building construction debris and foreign material prior

14. Site preparation should include the eradication and removal of any weeds or grass, removal and clean up of any dead material and rough

17.All Plant material shall be Florida No.1 or better. Florida Department of Agriculture Grades and Standards, Parts I & II, 1975, respectively. 18.All trees shall be staked in a good workmanlike manner. No nail staking permitted. (Refer to bracing notes and planting details) 19.After removal or relocation of existing trees and palms, all remaining holes shall be back filled around and under root ball with washed

and sod disturbed area, if required. All shrub beds to be installed with washed beach sand. (See spec)

20.All trees, palms, shrubs and ground cover plants shall be fertilized at installation, with long lasting fertilizer, according to manufacturers'

21.All existing plant material to remain shall be protected during all construction phases. Any plant material scarred or destroyed designated

22.All existing plant material designated to be stored off-site shall be protected and cared for according to industry standard. Any plant

destroyed designated to remain must be replaced at the contractor's expense with similar species size and quality. 23.All trees to be relocated will get root pruned 30 days min. (or more if required by the species). upon relocation, thin out 30% of the

25.Planting areas shall be mulched with shredded organic mulch to a minimum of 3" if necessary. With the exception of beach planting and mondo grass beds. Do not use cypress, synthetic or colored mulch. Malealuca mulch or Pine needles are preferred.

27.All 1 gallon material shall have 12" spread minimum, all 3 gallon material to have 20-24" spread minimum.

28 An automatic irrigation system shall be provided for all planting areas within the limits of work. Such system shall provide a 100%

overlap with a rain moisture sensor as per Florida Xeriscape law requirements. No over-spray shall fall onto paved surfaces. All quidelines

the South Florida Water Management District (SFWMD) shall be strictly adhered. Notice that there is no existing irrigation system in this

29.Landscape contractor to coordinate installation of irrigation system with irrigation contractor. Irrigation time clock to be hard wired on

of irrigation contractor. Landscape contractor shall hand water or arrange for watering during planting until irrigation system is 100%

38. The landscape contractor's contract shall acknowledge all terms and conditions set forth under these general landscape notes and

I.Choose the correct size, length, and number of props to be used (pressure treated (PT) 2"x4", 4"x4"). 2.All (pressure treated (PT) 2"x4", 4"x4"). Stakes shall be painted with Benjamin Moore exterior ready-mix Black Forest Green (classic


3.Wrap at least 5 layers of burlap around trunk of the palm at least 4 inches wider than the battens being used. (Black Carpet

mounted at a point 1/3 of the distance from ground to the clear trunk of the tree or palm, but not less than 4 feet, whichever is greater.

rricio Del Valle Design dscape Designer 3 Pennsγlvania Avenue ε mi Beach, FL 33139 .607.8168 Mak Work Landscape Architect 1251 SW 20th Street Miami, FL 33145 305.322.2896 Mauric Landsc 1573 P Miami 305 60

Z







Date: Scale: 08.02.21 N.T.S. Revisions

GENERAL PLANTING DETAILS & NOTES

L-5.0