

ALVEY TREE CONSULTING LLC

ALEXIS ALVEY ISA BOARD CERTIFIED MASTER ARBORIST®
#NY-5539B

Arborist Report 1649 W 22nd Street Miami Beach

8/16/2021



On August 6th 2021, I visited the property located at 1649 W 22nd Street at the request of CLAD Landscape Architecture & Design. I evaluated the trees on the site in anticipation of new construction. For each tree, I identified species, location, and size (Height, Spread, DBH); evaluated condition (Poor, Fair, Good); determined disposition (Remove, Remain, Relocate); determined the Tree Protection Zone for trees to remain or be relocated; provided relevant comments about health and disposition; and took photographs. Street trees are included. This report shall in no shape or form be construed as a tree risk assessment which is beyond the scope of work written in the contractual agreement.

Please feel free to contact me should any questions arise. Thank-you for the opportunity to assist in this manner.



Alexis Alvey ISA Board Certified Master Arborist® #NY-5539B

Alvey Tree Consulting LLC 516-728-1366 alveytree@gmail.com alveytree.com

Property Location -

1649 W 22nd Street Miami Beach, FL 33140

Client -

Bart Reines, Principal
BART REINES LUXURY HOMEBUILDER
1800 Sunset Harbour Drive, Marina Suite P
Miami Beach, FL 33139
T 305.534.9099

Common Name -Manila Tamarind

Scientific Name - *Pithecellobium dulce*

DBH (in) - 51 **Height (ft) -** 50

Canopy Spread (ft) - 45

Condition - Native? -Fair No

Disposition -Remove





Tree #1 is a Manila Tamarind located at the center of the driveway. It is in fair condition. The tree has been hatracked and the canopy consists of poorly attached shoot growth over the years. There is visible decay in a number of limbs. The trunk divides into two. This tree has not been incorporated into the landscape plan and will therefore be removed.

Tree #2

Common Name -Royal Palm

Scientific Name - Roystonea regia

DBH (in) - 15
Height (ft) - 40
Canopy Spread (ft) - 15

Condition - Native? - Fair Yes

Disposition -Remove

Tree #2 is a Royal Palm located on the east side of the front yard. It is in fair condition with a pencilling trunk. This tree has not been incorporated into the landscape plan and will therefore be removed.

Common Name -Royal Palm

Scientific Name -Roystonea regia

DBH (in) - 20 Height (ft) - 40

Canopy Spread (ft) - 15

Condition -Good

Native? -

Yes

Disposition -Remove





Tree #3 is a Royal Palm located on the east side of the front yard. It is in good condition with some trunk irreg-

This tree has not been incorporated into the landscape plan and will therefore be removed.

Tree #4

Common Name -Christmas Palms (4)

Scientific Name -Adonidia merrillii

DBH (in) - 6 each Height (ft) - 25

Canopy Spread (ft) - 15

Condition -Native? -Good No

Disposition -Remove







Tree #4 is a cluster of four Christmas Palms located on the east side of the front yard. It is in good condition with some yellow spotting on the fronds.

This tree has not been incorporated into the landscape plan and will therefore be removed.

Common Name -Christmas Palm

Scientific Name -Adonidia merrillii

DBH (in) - 6

Height (ft) - 25

Canopy Spread (ft) - 8

Condition -Good

Native? -

No

Disposition -

Remove





Tree #5 is a Christmas Palm located at the front of the existing house. It is in good condition.

This tree has not been incorporated into the landscape plan and will therefore be removed.

Tree #6

Common Name -Christmas Palms (5)

Scientific Name -Adonidia merrillii

Height (ft) - 25

Canopy Spread (ft) - 15

DBH (in) - 6 each

Condition -Good

Native? -No

Disposition -Remove

Tree #6 is a cluster of five Christmas Palms located in the front southwest corner of the property. It is in good

This tree has not been incorporated into the landscape plan and will therefore be removed.



Common Name -Alexander Palm

Scientific Name -Ptychosperma elegans **DBH (in) -** 3

Height (ft) - 28

Canopy Spread (ft) - 8

Condition -Fair

Native? -No

Disposition -







Tree #7 is an Alexander Palm located on the east side of the front yard. It is in fair condition with some tattered

This tree has not been incorporated into the landscape plan and will therefore be removed.

Tree #8

Common Name -Chinese Fan Palm

Scientific Name -Livistona chinensis



DBH (in) - 8

Height (ft) - 25

Canopy Spread (ft) - 12

Condition -Good

No

Native? -

Disposition -Remove

Tree #8 is a Chinese Fan Palm located in the front southwest corner of the property. It is in good condition. This tree has not been incorporated into the landscape plan and will therefore be removed.

Common Name -Areca Palm

Scientific Name - Dypsis lutescens DBH (in) - cluster

Height (ft) - 24

Canopy Spread (ft) - 10

Condition -Good

Native? -

Disposition -

Remove





Tree #9 is an Areca Palm street tree located along W 22nd Street. It is in good condition with some off-color fronds.

This tree has not been incorporated into the landscape plan and will therefore be removed.

Tree #10

Common Name -Chinese Fan Palm

Scientific Name - Livistona chinensis

DBH (in) - 12

Height (ft) - 14

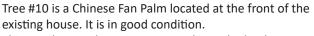
Canopy Spread (ft) - 12

Condition -Good

Native? -

Disposition -

Remove



This tree has not been incorporated into the landscape plan and will therefore be removed.





Common Name -Chinese Fan Palm

Scientific Name - Livistona chinensis

DBH (in) - 12 **Height (ft)** - 15

Canopy Spread (ft) - 12

Condition -Good Native? -

No

Disposition -Remove





Tree #11 is a Chinese Fan Palm located at the front of the existing house. It is in good condition.

This tree has not been incorporated into the landscape plan and will therefore be removed.

Tree #12

Common Name -Alexander Palm (triple)

Scientific Name - *Ptychosperma elegans*

DBH (in) - 3, 3, 3

Height (ft) - 20

Canopy Spread (ft) - 10

Condition - Native? Good No

Disposition -Remove





Tree #12 is a triple Alexander Palm located at the front of the existing house. It is in good condition.

This tree has not been incorporated into the landscape.

This tree has not been incorporated into the landscape plan and will therefore be removed.

Common Name -Alexander Palm (double)

Scientific Name - *Ptychosperma elegans*

DBH (in) - 3, 3 **Height (ft) -** 25

Canopy Spread (ft) - 10

Condition - Native? -Good No

Disposition -Remove





Tree #13 is a double Alexander Palm located on the east side of the property. It is in good condition.

This tree has not been incorporated into the landscape plan and will therefore be removed.

Tree #14

Common Name -Traveler's Palm

Scientific Name - *Ravenala madagascariensis*



DBH (in) - 10 Height (ft) - 25 Canopy Spread (ft) - 10

Poor

Native? -

No

Condition -

Disposition -Remove

Tree #14 is a Traveler's Palm located on the east side of the property. It is in poor condition with brown, tattered fronds.

This tree has not been incorporated into the landscape plan and will therefore be removed.

Common Name -Chinese Fan Palm

Scientific Name - Livistona chinensis

DBH (in) - 8

Height (ft) - 25

Canopy Spread (ft) - 12

Condition -Good

Native? -

No

Disposition -Remove





Tree #15 is a Chinese Fan Palm located at the front of the existing house. It is in good condition.

This tree has not been incorporated into the landscape plan and will therefore be removed.

Tree #16

Common Name -Chinese Fan Palm

Scientific Name - Livistona chinensis

DBH (in) - 12

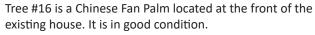
Height (ft) - 17

Canopy Spread (ft) - 12

Condition -Good Native? -

Disposition -

Remove



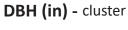
This tree has not been incorporated into the landscape plan and will therefore be removed.





Common Name -Senegal Date Palm

Scientific Name - Phoenix reclinata



Height (ft) - 25

Canopy Spread (ft) - 15

Condition -Poor

Native? -

Disposition -

Remove





Tree #17 is a Senegal Date Palm cluster located at the front of the existing house. It is in poor condition with only a few trunks and chlorotic foliage.

This tree has not been incorporated into the landscape plan and will therefore be removed.

Tree #18

Common Name -Chinese Fan Palm

Scientific Name - Livistona chinensis

DBH (in) - 12

Height (ft) - 14

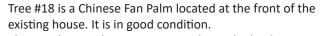
Canopy Spread (ft) - 15

Condition -Good

Native? -

Disposition -

Remove



This tree has not been incorporated into the landscape plan and will therefore be removed.





Common Name -Chinese Fan Palm

Scientific Name - Livistona chinensis

DBH (in) - 8

Height (ft) - 24

Canopy Spread (ft) - 12

Condition -Good

Native? -

No

Disposition -

Remove





Tree #19 is a Chinese Fan Palm located at the front of the existing house. It is in good condition with a few off-color fronds.

This tree has not been incorporated into the landscape plan and will therefore be removed.

Tree #20

Common Name -Chinese Fan Palm

Scientific Name - Livistona chinensis

DBH (in) - 8

Height (ft) - 24

Canopy Spread (ft) - 12

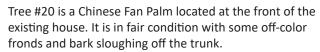
Condition -Fair

No

Native? -

Disposition -

Remove



This tree has not been incorporated into the landscape plan and will therefore be removed.





Common Name -Canary Island Date Palm

Scientific Name - Phoenix canariensis

DBH (in) - 19 **Height (ft)** - 20

Canopy Spread (ft) - 17

Condition - Native? - Fair No

Disposition -Remove





Tree #21 is a Canary Island Date Palm located on the west side of the existing house. It is in fair condition with chlorotic fronds and a pencilling trunk. This tree has not been incorporated into the landscape plan and will therefore be removed.

Trees #22 - 27

Common Name -Chinese Fan Palms (6)

Scientific Name - Livistona chinensis

DBH (in) - 9 each

Height (ft) - 23

Canopy Spread (ft) - 12

Condition - Native? - No

Disposition -



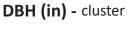


Trees #22 - 27 are six Chinese Fan Palms located on the west side of the backyard. They are in good condition. These trees have not been incorporated into the landscape plan and will therefore be removed.

Trees #28 - 31

Common Name -Areca Palms (4)

Scientific Name -Dypsis lutescens



Height (ft) - 23

Canopy Spread (ft) - 10

Condition -Good

Native? -No

Disposition -

Remove





Trees #28 - 31 are four clusters of Areca Palms located on the west side of the backyard. They are in good condition with some yellow fronds.

These trees have not been incorporated into the landscape plan and will therefore be removed.

Tree #32

Common Name -Royal Palm

Scientific Name -

DBH (in) - 18 Height (ft) - 40

Canopy Spread (ft) - 18

Condition -Native? -Fair Yes

Disposition -Remove

Roystonea regia





Tree #32 is a Royal Palm located on the west side of the backyard. It is in fair condition with a trunk injury with

This tree has not been incorporated into the landscape plan and will therefore be removed.

Trees #33 - 38

Common Name -Coconut Palms (6)

Scientific Name - Cocos nucifera

DBH (in) - 10 each

Height (ft) - 30

Canopy Spread (ft) - 14

Condition - Native? -

Disposition -Remove



Trees #33 - 38 are six Coconut Palms located at the rear of the property. They are in fair condition with climbing spike injuries to the trunks.

These trees have not been incorporated into the landscape plan and will therefore be removed.

Tree #39

Common Name -Christmas Palm

Scientific Name -Adonidia merrillii **DBH (in) -** 6

Height (ft) - 23

Canopy Spread (ft) - 8

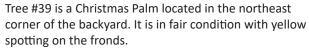
Condition -Fair

No

Native? -

Disposition -

Remove



This tree has not been incorporated into the landscape plan and will therefore be removed.





Common Name -Chinese Fan Palm

Scientific Name - Livistona chinensis

DBH (in) - 8 **Height (ft) -** 20

Canopy Spread (ft) - 15

Condition - Native? Good No

Disposition -Remove





Tree #40 is a Chinese Fan Palm located on the east side of the backyard. It is in good condition.

This tree has not been incorporated into the landscape plan and will therefore be removed.

Trees #41 - 42

Common Name -Chinese Fan Palms (2)

Scientific Name - Livistona chinensis

DBH (in) - 8 each Height (ft) - 23

Canopy Spread (ft) - 12

Condition - Native? - Good No

Disposition -Remove





Trees #41 - 42 are two Chinese Fan Palms located east of the pool deck. They are in good condition.

These trees have not been incorporated into the landscape plan and will therefore be removed.

Common Name -Florida Thatch Palm

Scientific Name -Thrinax radiata **DBH (in)** - 6 **Height (ft)** - 13

Canopy Spread (ft) - 13

Condition - Native? - Yes

Disposition -

Relocate - 6.5ft radius TPZ





Tree #43 is a Florida Thatch Palm located in the northeast corner of the backyard. It is in good condition. This tree is to be relocated and root pruning shall occur a minimum of 4-6 weeks prior to digging the palm and shall be performed or supervised by Certified Arborist. Minimum rootball measurement shall be based upon the most recent Florida Grades & Standards for Nursery Plants. Prior to transplanting, the apical bud shall be protected by tying up palm fronds. Leaves shall be untied as soon as the palm is planted. When lifting the palm, a nylon sling with adequate padding shall be used and care shall be taken to not injure or compress the trunk. Plant at grade, with 2" of root initiation zone visible if applicable. Transplanting shall occur as soon as possible and no more than 24 hours after being dug for relocation. The backfill soil shall be irrigated during and following relocation. Wooden braces shall be installed to stabilize the tree. Following relocation, a 6.5ft radius TPZ shall be erected.

Trees #44 - 48

Common Name -Coconut Palms (5)

Scientific Name - Cocos nucifera

DBH (in) - 10 each

Height (ft) - 30

Canopy Spread (ft) - 14

Condition - Native? -

Disposition -

Remove



Trees #44 - 48 are five Coconut Palms located in the northeast corner of the backyard. They are in fair condition with climbing spike injuries on the trunks. These trees have not been incorporated into the landscape plan and will therefore be removed.

Trees #49 - 51

Common Name -Coconut Palms (3)

Scientific Name -Cocos nucifera

DBH (in) - 10 each **Height (ft) - 20**

Canopy Spread (ft) - 14

Condition -Native? -Good No

Disposition -

Remove / Relocate - 7ft radius TPZ





Trees #49 - 51 are three Coconut Palms located in the rear northeast corner of the backyard. They are in good condition. Tree #51 has not been incorporated into the landscape plan and will therefore be removed. Trees #49 - 50 are to be relocated and root pruning shall occur a minimum of 4-6 weeks prior to digging the palm and shall be performed or supervised by Certified Arborist. Minimum rootball measurement shall be based upon the most recent Florida Grades & Standards for Nursery Plants. Prior to transplanting, the apical bud shall be protected by tying up palm fronds. Leaves shall be untied as soon as the palm is planted. When lifting the palm, a nylon sling with adequate padding shall be used and care shall be taken to not injure or compress the trunk. Plant at grade, with 2" of root initiation zone visible if applicable. Transplanting shall occur as soon as possible and no more than 24 hours after being dug for relocation. The backfill soil shall be irrigated during and following relocation. Wooden braces shall be installed to stabilize the tree. Following relocation, a 7ft radius TPZ shall be erected around each tree.

Trees #52 - 56

Common Name -Coconut Palms (5)

Scientific Name -Cocos nucifera

DBH (in) - 10 each Height (ft) - 30

Canopy Spread (ft) - 14

Condition -Native? -Good Nο

Disposition -

Remove / Relocate - 7ft radius TPZ



Trees #52 - 56 are five Coconut Palms located in the rear northeast corner of the backyard. They are in good condition. Tree #56 has not been incorporated into the landscape plan and will therefore be removed. Trees #52 - 55 are to be relocated and root pruning shall occur a minimum of 4-6 weeks prior to digging the palm and shall be performed or supervised by Certified Arborist. Minimum rootball measurement shall be based upon the most recent Florida Grades & Standards for Nursery Plants. Prior to transplanting, the apical bud shall be protected by tying up palm fronds. Leaves shall be untied as soon as the palm is planted. When lifting the palm, a nylon sling with adequate padding shall be used and care shall be taken to not injure or compress the trunk. Plant at grade, with 2" of root initiation zone visible if applicable. Transplanting shall occur as soon as possible and no more than 24 hours after being dug for relocation. The backfill soil shall be irrigated during and following relocation. Wooden braces shall be installed to stabilize the tree. Following relocation, a 7ft radius TPZ shall be erected around each tree.

Trees #57 - 59

Coconut Palms (3)

Scientific Name - Cocos nucifera

DBH (in) - 10 **Height (ft)** - 35

Canopy Spread (ft) - 14

Condition - Native? -Fair No

Disposition -Remove





Trees #57 - 59 are three Coconut Palms located to the east of the pool deck. They are in fair condition with climbing spike injuries on the trunks.

These trees have not been incorporated into the landscape plan and will therefore be removed.

Notes - TPZ Calculations & Tree and Palm Relocation

Tree Protection Zone (TPZ) -

- For trees and palms that are to remain, protective barriers shall be placed at the dripline or 10ft radius from the trunk, whichever is greater.
- For trees and palms that are relocated, protective barriers shall be placed at the dripline or 1 2ft outside the rootball, whichever is greater.

Tree and Palm Relocation Notes -

- 1. All phases of transplanting trees and palms to be performed or supervised by Certified Arborist.
- 2. Trees to be relocated shall be root pruned six to eight weeks prior to transplanting. Landscape Contractor shall maintain transplanted material during construction period by watering, moving, spraying, fertilizing, and pruning.
- 3. Landscape Contractor is responsible for verifying locations of all underground and overhead utilities and easements prior to commencing work. All utility companies and/or the General Contractor shall be notified to verify locations prior to digging. Utility trenching is to be coordinated with the Landscape Contractor prior to beginning of project. The Owner and Certified Arborist shall not be responsible for damage to utility or irrigation lines.
- 4. The Landscape Contractor shall comply with all local and state codes and shall be responsible for obtaining all applicable permits.
- 5. The Landscape Contractor shall regularly inspect the relocated material to ensure compliance with standard horticultural practices.
- 6. The Landscape Contractor is responsible for guaranteeing the transplanted trees and palms for a period of one year. At the time of the final inspection all transplanted trees and palms that are not in viable condition shall be replaced by the Landscape Contractor.
- 7. The Landscape Contractor shall take all precautions to minimize shock of root pruning and transplanting in accordance with standard arboriculture practices.
- 8. The diameter of the root ball to be transplanted shall follow the guidelines set forth in the latest edition of the Florida Grades and Standards for Nursery Plants.
- 9. Roots shall be cleanly cut with a sharp spade, hand saw, chainsaw, or other approved root-pruning equipment.
- 10. Trees shall not be pruned at transplanting to compensate for root loss. Any pruning required shall be as per the ANSI A300 Standards.
- 11. For all palms except Sabal palmetto, only dead fronds shall be removed. Sabal palmetto shall have all fronds cut without damaging the bud. Fronds shall be securely tied around the bud prior to relocation and shall be untied after placement in the new planting hole. The bud shall be protected from damage or injury during relocation.
- 12. After root pruning trees, backfill roots to original existing grade with existing soil free of any deleterious material to root growth.
- 13. Provide a layer of 3" mulch over backfill area to prevent weed growth, conserve moisture and prevent evaporation. Keep mulch 6" away from the trunk.
- 14. Provide tree protection as per Landscape Architect's Tree Protection Detail to ensure that the tree or root system is not damaged during the root-pruning period.
- 15. After root pruning and prior to relocation, tree(s) shall be watered a minimum of twice weekly.
- 16. Transplanting shall occur within 24 hours after being dug for relocation. The root ball shall be kept moist.
- 17. Digging and preparation of the new hole for the transplant shall be done prior to removing the tree from the existing location.
- 18. The depth of the new hole shall be equal to the depth of the root ball and the width shall be equal to two to three times the width of the root ball.
- 19. Trees and palms shall be lifted from the ground with heavy equipment designed specifically for tree relocation so that the trunk and crown is not impacted and damaged by the equipment.
- 20. The slings used to lift the trees and large palms shall be non-binding nylon slings that are wrapped under the root ball to support the weight of tree or palm. Slings shall not be solely wrapped around the trunk of the tree. Padding the sling may be necessary so that the trunk is not damaged.

Notes - Tree and Palm Relocation (Contd.)

- 21. Trees and palms shall be planted so that the top of the rootball is flush with the existing grade. Ensure that deep planting does not occur. The tree and palm shall be centrally positioned in the planting hole and set straight, plumb or normal to the growth pattern prior to transplanting.
- 22. Transplanted trees and palms shall be backfield with a uniform mix of 25% fully decomposed compost and 75% existing site soil cleaned free of weeds and rocks.
- 23. Trees and palms shall be watered to eliminate air pockets in the backfill mix prior to mulching.
- 24. A 4" soil berm shall be created around the edge of the planting hole to hold water, or as per the Landscape Architect's Planting Details.
- 25. Install tree and palm bracing as per the Landscape Architect's Planting Details, to ensure stability of trees and palms.
 26. After transplanting trees and palms, the Landscape Contractor shall be responsible for watering to maintain soil moisture during the guarantee period. The following schedule is suggested: First month Daily; Second month 3 times per week; Third and Fourth month 2 times per week; Last Eight months 1 time per week. For trees over 4" in caliper at the time of planting, the suggested schedule is: First 6 weeks Daily; from 1.5 months to 6 months 3 times per week, last 6 months 1 time per week.

Notes - Tree and Palm Protection

- 1. Fences shall be erected to protect trees and palms to be preserved. Fences define a specific protection zone for each tree or group of trees. Fences shall be installed prior to the beginning of construction and are to remain until all site work has been completed. Fences may not be relocated or removed without the written permission of the Arborist. Refer to the Landscape Architect's Tree Protection Detail.
- 2. Construction trailers, traffic, and storage areas must remain outside fenced areas at all times.
- 3. All underground utilities and drain or irrigation lines shall be routed outside the tree protection zone. If lines must traverse the protection area, disturbance shall be minimized by using techniques such as tunneling or boring.
- 4. No materials, equipment, spoil, or waste or washout water may be deposited, stored, or parked within the tree protection zone.
- 5. Additional tree pruning required for clearance during construction must be approved by the Certified Arborist and shall be performed by trained arborists, not by construction personnel.
- 6. If injury should occur to any tree during construction, it should be evaluated as soon as possible by the Landscape Contractor and the Certified Arborist should be notified immediately.
- 7. Any grading, construction, demolition, or other work that is expected to encounter tree roots must be monitored by the Landscape Contractor.
- 8. All trees shall be irrigated at least two times a week. Each irrigation session shall wet the soil within the tree protection zone to a depth of 30 inches.
- 9. Before grading, pad preparation, or excavation for foundations, footings, walls, or trenching near trees the trees shall be root pruned at the edge of the tree protection zone by cutting all roots cleanly to a depth of 36 inches. Roots shall be cut manually by digging a trench and cutting exposed roots with a saw, vibrating knife, rock saw, narrow trencher with sharp blades, or other approved root-pruning equipment.
- 10. Any roots damaged during grading or construction shall be exposed to sound tissue and cut cleanly with a saw.
- 11. Spoil from trenches, basements, or other excavations shall not be placed within the tree protection zone, either temporarily or permanently.
- 12. No burn piles or debris pits shall be placed within the tree protection zone. No ashes, debris, or garbage may be dumped or buried within the tree protection zone.
- 13. Maintain fire-safe areas around the fences. Also, no heat sources, flames, ignition sources, or smoking is allowed near mulch or trees.
- 14. Protective barriers shall be placed around each tree, cluster of trees, or the edge of the preservation area at the specified distance. Protective barriers shall be a minimum of four feet above ground level and shall be constructed of wood, plastic, or metal, and shall remain in place until development is completed. Protective barriers shall be in place prior to the start of any construction.
- 15. Understory plants within protective barriers shall be protected.
- 16. No excess oil, fill, equipment, building materials or building debris shall be placed within the areas surrounded by protective barriers, nor shall there be disposal of any waste material such as paints, oils, solvents, asphalt, concrete, mortar or any other material harmful to trees or understory plants within the areas surrounded by protective barriers.
- 17. Trees shall not be braced in such a fashion as to scar, penetrate, perforate or otherwise inflict damage to the tree.
- 18. Natural grade shall be maintained within protective barriers. In the event that the natural grade of the site is changed as a result of site development such that the safety of the tree may be endangered, tree wells or retaining walls are required.
- 19. Fences and walls shall be constructed to avoid disturbance to any protected tree. Post holes and trenches located close to trees shall be dug by hand and adjusted as necessary, using techniques such as discontinuous footings, to avoid damage to major roots.

Note: Trees inherently pose a certain degree of hazard and risk from breakage, failure or other causes and conditions. Recommendations that are made are intended to minimize or reduce such hazardous conditions. However, there can be no guarantee or warranty that efforts to discover or correct unsafe conditions will prevent future breakage or failure, nor can there be any guarantee that all hazardous conditions have been detected. The client should not infer that a tree is safe either because services have been recommended or done to reduce risk, or because no services have been recommended or done on a specific tree. The client assumes any and all risks associated with pursuing consultant's advice and fully understands that he or she is engaged in securing professional consultation regarding the above-mentioned property.